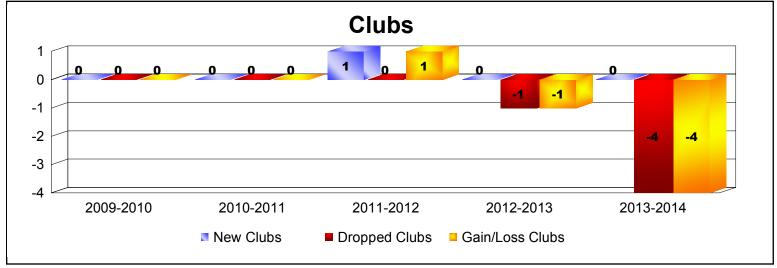
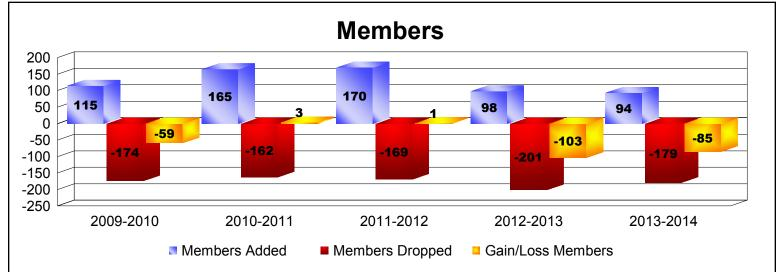
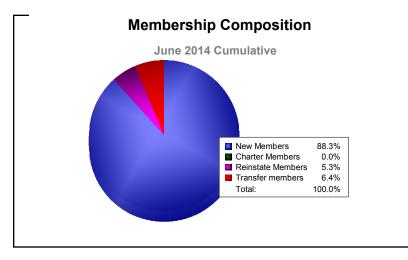
District 25 B

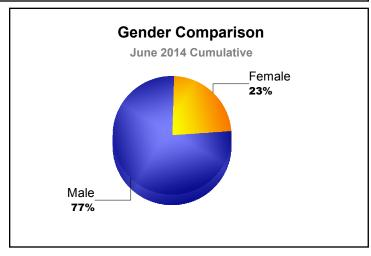
As of June 2014 Cumulative

Year	New Clubs	Dropped Clubs	Gain/ Loss Clubs	New Members	Charter Members	Reinstate Members	Transfer Members	Total Member Added	Total Members Dropped	Gain/ Loss Members
2009-2010	0	0	0	99	0	12	4	115	-174	-59
2010-2011	0	0	0	141	0	14	10	165	-162	3
2011-2012	1	0	1	127	30	10	3	170	-169	1
2012-2013	0	-1	-1	89	1	6	2	98	-201	-103
2013-2014	0	-4	-4	83	0	5	6	94	-179	-85
Average	0	-1	-1	108	6	9	5	128	-177	-49









MBR0065 Page 1 of 1 9/2/2014 12:28:48PM